

Pocket FactBook Fall 2007





Mississippi State University Pocket FactBook Fall 2007

Office of Institutional Research 269A Allen Hall Mississippi State, MS 39762

Table of Contents	
General Information	4-7
Vision and Mission Statement	4
2007 Of cers of University	4
IHL Board of Trustees	4
Admission Information	5 5 5 5
Cost of Attendance	5
Grounds, Buildings and Facilities	5
Libraries	
MSU Extension Service Centers and Institutes	
Composite ACT Scores	7
First-Time Freshmen ACT	7
Student Enrollment and Instructional Faculty	7
Faculty/Staff Information	8-9
EEO-Category by Ethnicity	8
Faculty Eeo Category	8
Faculty by Gender and Ethnicity	9
Full-Time Equivalent Faculty	9
Instructional Faculty by College	9
Student Enrollment	10-12
Total Full-Time/Part-Time	10-12
Enrollment by Ethnicity	11
Enrollment by Gender	11
Enrollment by Level	12
Enforment by Lever	12
Student Characteristics	13-16
County Enrollment	13
	1 /
Home State Residence	14
International Students	15
International Students 1996-2007 Enrollment	15 16
International Students	15
International Students 1996-2007 Enrollment Undergraduate Class Distribution	15 16
International Students 1996-2007 Enrollment Undergraduate Class Distribution Degrees Awarded	15 16 17
International Students 1996-2007 Enrollment Undergraduate Class Distribution	15 16 17 18-20
International Students 1996-2007 Enrollment Undergraduate Class Distribution Degrees Awarded Degrees Awarded 2002 - 2006	15 16 17 18-20 18
International Students 1996-2007 Enrollment Undergraduate Class Distribution Degrees Awarded Degrees Awarded 2002 - 2006 Ten Year Trend Degrees Awarded by Ethnicity and Level	15 16 17 18-20 18 19 20
International Students 1996-2007 Enrollment Undergraduate Class Distribution Degrees Awarded Degrees Awarded 2002 - 2006 Ten Year Trend Degrees Awarded by Ethnicity and Level Resources	15 16 17 18-20 18 19 20 21
International Students 1996-2007 Enrollment Undergraduate Class Distribution Degrees Awarded Degrees Awarded 2002 - 2006 Ten Year Trend Degrees Awarded by Ethnicity and Level	15 16 17 18-20 18 19 20

MISSISSIPPI STATE UNIVERSITY

Established in 1878 and located in Starkville, Mississippi State is a Land-Grant university featuring the state's only Veterinary Medicine School and Architecture program. The university is a Carnegie Doctoral Research Extensive institution. MSU is classi ed as a Four-Year 2 SREB institution offering approximately 174 programs leading to baccalaureate, master's and specialist,

rst-professional and doctorate degrees. For more information, please visit www.msstate.edu.

VISION

The vision of Mississippi State University is to be the most respected land-grant institution in the region.

MISSION

The mission of Mississippi State University is to educate the workforce and leaders of the future, produce robust research for our state and nation, and provide expert services to our citizens, communities and businesses.

2007 Of cers of the University

Robert H. Foglesong	President
Michael J. McGrevey	Chief of Staff
Peter Rabideau	Provost and VP for Acad Affairs
John Rush	VP for Devl and Alumni
Kirk Schulz	VP for Research and Econ Devl
William Kibler	VP for Student Affairs
Vance Watson	VP for Ag, For, and Vet Med

Institutions for Higher Learning 2007 Board of Trustees

Dr. D. E. Magee, Jr. - President Dr. Stacy Davidson, Jr. - Vice President Dr. Thomas C. Meredith - Commissioner of Higher Education

University Homepage Address www.msstate.edu

University Accreditation

Mississippi State University is accredited by the Commission on Colleges of the Southern Association of Colleges and Schools.

Admission Information

Of ce of Admissions and Scholarships Mississippi State University P. O. Box 6334 Mississippi State, MS 39762 Campus Visit: 662-325-0539 Phone: 662-325-2224 Fax: 662-325-1MSU E-mail: admit@msstate.edu website: www.admissions.msstate.edu

Degrees Awarded Academic Year 2006	- 2007
Baccalaureate	2,588
Masters	778
Specialist	33
Doctorate	107
Professional	54
Total	3,560

Average Total Cost of Attendance for	
Undergraduate Students 2007-2008	
Tuition and Required fees	\$ 4,978
Books and Supplies	1,000
Room and Board	6,951
Personal and Transportation	<u>3,108</u>
Total (MS Resident)	\$16,037
Non-Resident Fees (Add)	6,491
Total Non-Resident	\$22,528

The Grounds, Buildings and Facilities

Approximately 4,200 acres Number of Buildings 732 Total Assigned Square Footage 7,579,361 Net Investment Approximately \$450 million

Libraries

2,051,615 Volumes 57,178 Journal/Serial Titles (including 51,354 Electronic Subscriptions) Four Branch Locations

MSU Extension Service Centers and Institutes

- Advanced Spatial Technologies in Agriculture
- Center for Governmental Technology
- Food Science Institute
- GeoResources Institute
- MSU Life Sciences and Biotechnology Institute
- Mississippi Horse Park, Agricenter and Fairgrounds
- Mississippi Water Resources Research Institute
- Southern Rural Development Center
- Social Science Research Center
- Thad Cochran Warmwater Aquaculture Center

Research and Extension Centers

- Central Mississippi Research and Extension Center
- Coastal Research and Extension Center
- Delta Research and Extension Center
- North Mississippi Research and Extension Center

Branch Experiment Stations Research Units

- Central MS R & E Center
- Brown Loam
- Coastal Plain
- Truck Crops
- Beaumont Unit
- Coastal MS R & E Center
- Coastal Aquaculture Unit
- Experimental Seafood Processing Lab
- South MS
- White Sand Unit
- Delta R & E Center
- North MS R & E Center

Composite ACT Score First-Time Freshmen

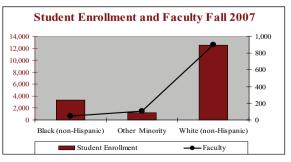
White (non-Hispanic)	24.8
Black (non-Hispanic)	19.6
Other	23.0
Male	24.0
Female	23.2
In-State	23.3
Out-of-State	24.8

First-Time Freshmen ACT Score by College

Agriculture and Life Sciences	24.1
Architecture, Art and Design	24.0
Arts and Sciences	23.6
Business and Industry	22.9
Education	21.9
Engineering	26.9
Forestry	23.5
*Other	20.5


*Includes Undeclared, Continuing Education and Provost Of ce

Ethnicity	Student Enrollment	Instructional Faculty
Black (non-Hispanic)	3,351	45
Native American	83	3
Asian/Paci c Islander	215	56
Hispanic	175	15
International	661	33
White (non-Hispanic)	12,491	901
Other/Missing	63	0
Total	17,039	1,053



Faculty/Staff Information 2007

-			Other	
FT/PT	Black	White	Minority	Total
Administrative	8	113	3	124
Faculty	53	1,093	150	1,296
Professional	175	1,295	121	1,591
Technical	36	233	5	274
Clerical	113	571	7	691
Skilled Crafts	22	113	0	135
Maintenance	306	133	2	441
Total	713	3,551	288	4,552



Faculty EEO-Category	2005	2006	2007
Tenured Instructional Faculty	442	445	438
Full Time	441	439	432
Part Time	1	6	6
Tenure-Track Instructional Faculty	247	256	261
Full Time	247	256	261
Part Time	0	0	0
Non-Tenured Instructional Faculty	312	331	354
Full Time	158	159	158
Part Time	154	172	196
Research Faculty	116	129	129
Full Time	108	116	119
Part Time	8	13	10
Extension Faculty	79	83	87
Full Time	75	80	86
Part Time	4	3	1
Clinical Faculty	24	24	27
Full Time	22	21	22
Part Time	2	3	5
Total Full Time	1,051	1,071	1,078
Total Part Time	169	197	218
Total Faculty	1,220	1,268	1,296
Fall 2007 8			

Faculty/Staff Information 2007

	Female		Male		
Faculty Fall 2007	FT	PT	FT	PT	Total
Professor*	1	50	11	258	320
Associate Professor*	1	86	5	168	260
Assistant Professor*	0	120	0	232	352
Instuctor	6	71	3	49	129
Lecturer	105	32	86	12	235
Total Faculty	113	359	105	719	1,296

*Includes Research, Extension and Clinical Faculty

	Other			
	Black	White	Minority	Total
Professor*	9	288	23	320
Associate Professor*	9	226	25	260
Assistant Professor*	15	250	87	352
Instuctor	6	116	7	129
Lecturer	14	213	8	235
Total Faculty	53	1,093	150	1,296

*Includes Research, Extension and Clinical Faculty

Faculty Full-Time Equivalent (FTE) Fall 2007

•	· · · · · · · · · · · · · · · · · · ·	
Tenured		434.4
Tenure Track		261.0
Non Tenure Track		235.7
Research Faculty		123.1
Extension Faculty		86.5
Clinical Faculty		25.2
Total FTE		1,165.9

Instructional Faculty by College	Fall 2007
Agriculture and Life Sciences	114
Architecture	50
Arts and Sciences	304
Business and Industry	86
Education	152
Engineering	124
Forest Resources	42
Veterinary Medicine	52
**Other	129
Total	1,053

**Includes Continuing Education, Non-Academic Research, Library, and Meridian campus faculty

Enrollment 2007

	Male	Female	Total
TOTAL ENROLLMENT	8,834	8,205	17,039
Full-Time	7,244	6,398	13,642
Part-Time	1,590	1,807	3,397
TOTAL UNDERGRADUATE	6,954	6,254	13,208
Full-Time	6,255	5,498	11,753
Part-Time	699	756	1,455
First-Time Freshmen	1,173	1,108	2,281
Full-Time	1,168	1,105	2,273
Part-Time	5	3	8
New Transfers	800	719	1,519
Full-Time	732	613	1,345
Part-Time	68	106	174
First-Time Graduates	432	450	882
Full-Time	236	209	445
Part-Time	196	241	437
Freshmen	1,658	1,524	3,182
Full-Time	1,593	1,448	3,041
Part-Time	65	76	141
Sophomore	1,26 1	1,121	2,382
Full-Time	1,206	1,072	2,278
Part-Time	55	49	104
Junior	1,577	1,413	2,990
Full-Time	1,463	1,279	2,742
Part-Time	114	134	248
Senior	2,458	2,196	4,654
Full-Time	1,993	1,699	3,692
Part-Time	465	497	962
TOTAL GRADUATE/			
PROFESSIONAL	1,880	1,951	3,831
Full-Time	989	900	1,889
Part-Time	891	1,051	1,942

Enrollment 2007

College	Total Minority	White	Total
Agriculture and Life Sciences	281	1,150	1,431
Architecture, Art and Design	142	573	715
Arts and Sciences	1,087	2,829	3,916
Business and Industry	565	2,068	2,633
Education	1,160	2,215	3,375
Engineering	612	1,925	2,537
Forest Resources	48	301	349
Veterinary Medicine	34	297	331
*Other	619	1,133	1,752
Total	4,548	12,491	17,039

*Includes Undeclared, Continuing Education and Provost Of ce

Enrollment by Gender and Level

Undergraduate Female Male	Total 13,208 6,254 6,954	Percent 77.52% 36.70% 40.81%
Graduate Female Male	3,550 1,753 1,797	20.83% 10.29% 10.55%
Professional Female Male Total	281 198 83 17,039	1.65% 1.16% 0.49%

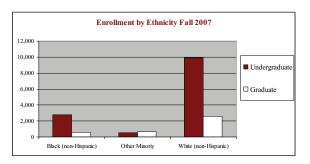
College	Female	Male	Total
Agriculture and Life Sciences	705	726	1,431
Architecture, Art and Design	410	305	715
Arts and Sciences	2,279	1,637	3,916
Business and Industry	1,005	1,628	2,633
Education	2,229	1,146	3,375
Engineering	425	2,112	2,537
Forest Resources	75	274	349
Veterinary Medicine	228	103	331
*Other	849	903	1,752
Total	8,205	8,834	17,039

*Includes Undeclared, Continuing Education and Provost Of ce

Enrollment 2007 Enrollment by Level

	Under-		
College	Graduate	Graduate	Total
Agriculture and Life Sciences	1,130	301	1,431
Architecture, Art and Design	694	21	715
Arts and Sciences	3,151	765	3,916
Business and Industry	2,233	400	2,633
Education	2,424	951	3,375
Engineering	1,991	546	2,537
Forest Resources	225	124	349
Veterinary Medicine	0	331	331
*Other	1,360	392	1,752
Total	13,208	3,831	17,039

*Includes Undeclared, Continuing Education and Provost Of ce



	Under- Graduate Graduate				
Ethnicity	Female	Male	Female	Male	Total
Black (non-Hispanic)	1,669	1,095	444	143	3,351
American Indian	39	28	10	6	83
Asian/Paci c Islander	74	87	24	30	215
Hispanic	69	67	16	23	175
International	76	100	188	360	724
White (non-Hispanic)	4,327	5,577	1,269	1,318	12,491
Total	6,254	6,954	1,951	1,880	17,039

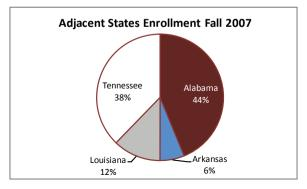
Student Characteristics 2007 County Enrollment Fall 2007

Adams 120 Le ore 144 Alcorn 140 Lincoln 103 Amite 27 Lowndes 609 Attala 188 Madison 759 Benton 17 Marion 46 Bolivar 102 Marshall 75 Calhoun 50 Monroe 230 Carroll 79 Montgomery 107 Chickasaw 122 Neshoba 236 Choctaw 123 Newton 170 Claiborne 24 Noxubee 143 Clarke 109 Oktibbeha 1,285 Clay 278 Panola 84 Coahoma 64 Pearl River 83 Copiah 68 Perry 9 Covington 32 Pike 73 DeSoto 354 Pontotoc 94 Forrest 101 Prentiss 87 Greene 17 Scott 107 Greand 106 Sharkey 20	Adams	120	Le ore	144
Amite 27 Lowndes 609 Attala 188 Madison 759 Benton 17 Marion 46 Bolivar 102 Marshall 75 Calhoun 50 Monroe 230 Carroll 79 Montgomery 107 Chickasaw 122 Neshoba 236 Choctaw 123 Newton 170 Claiborne 24 Noxubee 143 Clarke 109 Oktibbeha 1,285 Clay 278 Panola 84 Coahoma 64 Pearl River 83 Copiah 68 Perry 9 Covington 32 Pike 73 DeSoto 354 Pontotoc 94 Forrest 101 Prentiss 87 Franklin 18 Quitman 13 George 33 Rankin 730 Greene 17 S		120		
Attala188Madison759Benton17Marion46Bolivar102Marshall75Calhoun50Monroe230Carroll79Montgomery107Chickasaw122Neshoba236Choctaw123Newton170Claiborne24Noxubee143Clarke109 Oktibbeha 1,285Clay278Panola84Coahoma64Pearl River83Copiah68Perry9Covington32Pike73DeSoto354Pontotoc94Forrest101Prentiss87Franklin18Quitman13George33Rankin730Greene17Scott107Grenada106Sharkey20Hancock108Simpson29Harrison462Smith41Hinds893Stone35Holmes99Sun ower100Humphreys34Tallahatchie36Issaquena7Tate78Itawamba91Tippah67Jackson394Tishomingo52Jasper58Tunica20Jefferson Davis15Walthall23Jones190Warren357Kemper68Washington263Lafayette65Wayne <t< td=""><td></td><td>110 112 112</td><td></td><td></td></t<>		110 112 112		
Benton17Marion46Bolivar102Marshall75Calhoun50Monroe230Carroll79Montgomery107Chickasaw122Neshoba236Choctaw123Newton170Claiborne24Noxubee143Clarke109 Oktibbeha 1,285Clay278Panola84Coahoma64Pearl River83Copiah68Perry9Covington32Pike73DeSoto354Pontotoc94Forrest101Prentiss87Franklin18Quitman13George33 Rankin 730Greene17Scott107Grenada106Sharkey20Hancock108Simpson29Harrison462Smith41Hinds893Stone35Holmes99Sun ower100Humphreys34Tallahatchie36Issaquena7Tate78Itawamba91Tippah67Jackson394Tishomingo52Jasper58Tunica20Jefferson Davis15Walthall23Jones190Warren357Kemper68Washington263Lafayette65Wayne49Lamar159Webster <t< td=""><td></td><td>0</td><td></td><td></td></t<>		0		
Bolivar102Marshall75Calhoun50Monroe230Carroll79Montgomery107Chickasaw122Neshoba236Choctaw123Newton170Claiborne24Noxubee143Clarke109 Oktibbeha 1,285Clay278Panola84Coahoma64Pearl River83Copiah68Perry9Covington32Pike73DeSoto354Pontotoc94Forrest101Prentiss87Franklin18Quitman13George33 Rankin 730Greene17Scott107Grenada106Sharkey20Hancock108Simpson29Harrison462Smith41Hinds893Stone35Holmes99Sun ower100Humphreys34Tallahatchie36Issaquena7Tate78Itawamba91Tippah67Jackson394Tishomingo52Jasper58Tunica20Jefferson Davis15Walthall23Jones190Warren357Kemper68Washington263Lafayette65Wayne49Lamar159Webster205Lauderdale675Wilkins				
Calhoun 50 Monroe 230 Carroll 79 Montgomery 107 Chickasaw 122 Neshoba 236 Choctaw 123 Newton 170 Claiborne 24 Noxubce 143 Clarke 109 Oktibbeha 1,285 Clay 278 Panola 84 Coahoma 64 Pearl River 83 Copiah 68 Perry 9 Covington 32 Pike 73 DeSoto 354 Pontotoc 94 Forrest 101 Prentiss 87 Franklin 18 Quitman 13 George 33 Rankin 730 Greene 17 Scott 107 Grenada 106 Sharkey 20 Hancock 108 Simpson 29 Harrison 462 Smith 41 Hinds 893 S				
Carroll79Montgomery107Chickasaw122Neshoba236Choctaw123Newton170Claiborne24Noxubce143Clarke109 Oktibbeha 1,285Clay278Panola84Coahoma64Pearl River83Copiah68Perry9Covington32Pike73DeSoto354Pontotoc94Forrest101Prentiss87Franklin18Quitman13George33 Rankin 730Greene17Scott107Grenada106Sharkey20Hancock108Simpson29Harrison462Smith41Hinds893Stone35Holmes99Sun ower100Humphreys34Tallahatchie36Issaquena7Tate78Itawamba91Tippah67Jackson394Tishomingo52Jasper58Tunica20Jefferson Davis15Walthall23Jones190Warren357Kemper68Washington263Lafayette65Wayne49Lamar159Webster205Lauderdale675Wilkinson19Lawrence15Winston200Lee486Yazoo <td></td> <td></td> <td></td> <td></td>				
Chickasaw122Neshoba236Choctaw123Newton170Claiborne24Noxubce143Clarke109 Oktibbeha 1,285Clay278Panola84Coahoma64Pearl River83Copiah68Perry9Covington32Pike73DeSoto354Pontotoc94Forrest101Prentiss87Franklin18Quitman13George33 Rankin 730Greene17Scott107Grenada106Sharkey20Hancock108Simpson29Harrison462Smith41Hinds893Stone35Holmes99Sun ower100Humphreys34Tallahatchie36Issaquena7Tate78Itawamba91Tippah67Jackson394Tishomingo52Jasper58Tunica20Jefferson25Union90Jefferson25Washington263Lafayette65Wayne49Lamar159Webster205Lauderdale675Wilkinson19Lawrence15Winston200Leake97Yalobusha24Lee486Yazoo76				C2467 (04)
Choctaw123Newton170Claiborne24Noxubee143Clarke109 Oktibbeha 1,285Clay278Panola84Coahoma64Pearl River83Copiah68Perry9Covington32Pike73DeSoto354Pontotoc94Forrest101Prentiss87Franklin18Quitman13George33 Rankin 730Greene17Scott107Grenada106Sharkey20Hancock108Simpson29Harrison462Smith41Hinds893Stone35Holmes99Sun ower100Humphreys34Tallahatchie36Issaquena7Tate78Itawamba91Tippah67Jackson394Tishomingo52Jasper58Tunica20Jefferson25Union90Jefferson Davis15Walthall23Jones190Warren357Kemper68Washington263Lafayette65Wayne49Lamar159Webster205Lauderdale675Wilkinson19Lawrence15Winston200Leake97Yalobusha24Lee486Yazoo76				
Claiborne24Noxubee143Clarke109 Oktibbeha 1,285Clay278Panola84Coahoma64Pearl River83Copiah68Perry9Covington32Pike73DeSoto354Pontotoc94Forrest101Prentiss87Franklin18Quitman13George33 Rankin 730Greene17Scott107Grenada106Sharkey20Hancock108Simpson29Harrison462Smith41Hinds893Stone35Holmes99Sun ower100Humphreys34Tallahatchie36Issaquena7Tate78Itawamba91Tippah67Jackson394Tishomingo52Jasper58Tunica20Jefferson Davis15Walthall23Jones190Warren357Kemper68Washington263Lafayette65Wayne49Lamar159Webster205Lauderdale675Wilkinson19Lawrence15Winston200Leake97Yalobusha24Lee486Yazoo76		State of the second		TOP EDIMENTION OF STORES
Clarke109Oktibbeha1,285Clay278Panola84Coahoma64Pearl River83Copiah68Perry9Covington32Pike73DeSoto354Pontotoc94Forrest101Prentiss87Franklin18Quitman13George33Rankin730Greene17Scott107Grenada106Sharkey20Hancock108Simpson29Harrison462Smith41Hinds893Stone35Holmes99Sun ower100Humphreys34Tallahatchie36Issaquena7Tate78Itawamba91Tippah67Jackson394Tishomingo52Jasper58Tunica20Jefferson25Union90Jefferson Davis15Walthall23Jones190Warren357Kemper68Washington263Lafayette65Wayne49Lamar159Webster205Lauderdale675Wilkinson19Lawrence15Winston200Leake97Yalobusha24Lee486Yazoo76	6 - C - C - C - C - C - C - C - C - C -	Contraction of the second s	100	
Clay 278 Panola 84 Coahoma 64 Pearl River 83 Copiah 68 Perry 9 Covington 32 Pike 73 DeSoto 354 Pontotoc 94 Forrest 101 Prentiss 87 Franklin 18 Quitman 13 George 33 Rankin 730 Greene 17 Scott 107 Grenada 106 Sharkey 20 Hancock 108 Simpson 29 Harrison 462 Smith 411 Hinds 893 Stone 35 Holmes 99 Sun ower 100 Humphreys 34 Tallahatchie 36 Issaquena 7 Tate 78 Itawamba 91 Tippah 67 Jackson 394 Tishomingo 52 Jasper 58 Tunica 20 Jefferson Davis 15 Walthall 23 Jones 190 Warren 357 Kemper 68 Washington 263 Lafayette 65 Wayne 49 Lamar 159 Webster 205 Lauderdale 675 Wilkinson 19 Lawrence 15 Winston 200 Leake 97 Yalobusha 24 Lee 486 Yazoo 76				
Coahoma 64 Pearl River 83 Copiah 68 Perry 9 Covington 32 Pike 73 DeSoto 354 Pontotoc 94 Forrest 101 Prentiss 87 Franklin 18 Quitman 13 George 33 Rankin 730 Greene 17 Scott 107 Grenada 106 Sharkey 20 Hancock 108 Simpson 29 Harrison 462 Smith 411 Hinds 893 Stone 35 Holmes 99 Sun ower 100 Humphreys 34 Tallahatchie 36 Issaquena 7 Tate 78 Itawamba 91 Tippah 67 Jackson 394 Tishomingo 52 Jasper 58 Tunica 20 Jefferson Davis 15 Walthall 23 Jones 190 Warren 357 Kemper 68 Washington 263 Lafayette 65 Wayne 49 Lamar 159 Webster 205 Lauderdale 675 Wilkinson 19 Lawrence 15 Winston 200 Leake 97 Yalobusha 24 Lee 486 Yazoo 76	South and a second s		1.	
Copiah 68 Perry 9 Covington 32 Pike 73 DeSoto 354 Pontotoc 94 Forrest 101 Prentiss 87 Franklin 18 Quitman 13 George 33 Rankin 730 Greene 17 Scott 107 Grenada 106 Sharkey 20 Hancock 108 Simpson 29 Harrison 462 Smith 411 Hinds 893 Stone 35 Holmes 99 Sun ower 100 Humphreys 34 Tallahatchie 36 Issaquena 7 Tate 78 Itawamba 91 Tippah 67 Jackson 394 Tishomingo 52 Jasper 58 Tunica 20 Jefferson 25 Union 90 Jefferson Davis 15 Walthall 23 Jones 190 Warren 357 Kemper 68 Washington 263 Lafayette 65 Wayne 49 Lamar 159 Webster 205 Lauderdale 675 Wilkinson 19 Lawrence 15 Winston 200 Leake 97 Yalobusha 24 Lee 486 Yazoo 76				2 States and a state of the
Covington32Pike73DeSoto 354 Pontotoc 94 Forrest101Prentiss 87 Franklin18Quitman13George 33 Rankin 730 Greene17Scott107Grenada106Sharkey20Hancock108Simpson29Harrison462Smith41Hinds 893 Stone 35 Holmes99Sun ower100Humphreys 34 Tallahatchie 36 Issaquena7Tate 78 Itawamba91Tippah 67 Jackson394Tishomingo52Jasper58Tunica20Jefferson Davis15Walthall23Jones190Warren 357 Kemper68Washington263Lafayette65Wayne 49 Lamar159Webster205Lauderdale 675 Wilkinson19Lawrence15Winston200Leake97Yalobusha24Lee 486 Yazoo 76				
DeSoto 352 Pontotoc 94 Forrest101Prentiss 87 Franklin18Quitman13George33 Rankin 730 Greene17Scott107Grenada106Sharkey20Hancock108Simpson29Harrison462Smith41Hinds893Stone35Holmes99Sun ower100Humphreys34Tallahatchie36Issaquena7Tate78Itawamba91Tippah67Jackson394Tishomingo52Jasper58Tunica20Jefferson25Union90Jefferson Davis15Walthall23Jones190Warren357Kemper68Washington263Lafayette65Wayne49Lamar159Webster205Lauderdale675Wilkinson19Lawrence15Winston200Leake97Yalobusha24Lee486Yazoo76	A second seco	The second		
Forrest101Prentiss87Franklin18Quitman13George33Rankin730Greene17Scott107Grenada106Sharkey20Hancock108Simpson29Harrison462Smith41Hinds893Stone35Holmes99Sun ower100Humphreys34Tallahatchie36Issaquena7Tate78Itawamba91Tippah67Jackson394Tishomingo52Jasper58Tunica20Jefferson25Union90Jefferson Davis15Walthall23Jones190Warren357Kemper68Washington263Lafayette65Wayne49Lamar159Webster205Lauderdale675Wilkinson19Lawrence15Winston200Leake97Yalobusha24Lee486Yazoo76	0		1 States and states an	and the second se
Franklin18Quitman13George33Rankin 730 Greene17Scott 107 Grenada106Sharkey20Hancock108Simpson29Harrison462Smith41Hinds893Stone35Holmes99Sun ower100Humphreys34Tallahatchie36Issaquena7Tate78Itawamba91Tippah67Jackson394Tishomingo52Jasper58Tunica20Jefferson25Union90Jefferson Davis15Walthall23Jones190Warren357Kemper68Washington263Lafayette65Wayne49Lamar159Webster205Lauderdale675Wilkinson19Lawrence15Winston200Leake97Yalobusha24Lee486Yazoo76			2012 C 2012 C 2012 C 2012	
George33Rankin730Greene17Scott107Grenada106Sharkey20Hancock108Simpson29Harrison462Smith41Hinds893Stone35Holmes99Sun ower100Humphreys34Tallahatchie36Issaquena7Tate78Itawamba91Tippah67Jackson394Tishomingo52Jasper58Tunica20Jefferson25Union90Jefferson Davis15Walthall23Jones190Warren357Kemper68Washington263Lafayette65Wayne49Lamar159Webster205Lauderdale675Wilkinson19Lawrence15Winston200Leake97Yalobusha24Lee486Yazoo76		5 101		
Greene17Scott107Grenada106Sharkey20Hancock108Simpson29Harrison462Smith41Hinds893Stone35Holmes99Sun ower100Humphreys34Tallahatchie36Issaquena7Tate78Itawamba91Tippah67Jackson394Tishomingo52Jasper58Tunica20Jefferson25Union90Jefferson Davis15Walthall23Jones190Warren357Kemper68Washington263Lafayette65Wayne49Lamar159Webster205Lauderdale675Wilkinson19Lawrence15Winston200Leake97Yalobusha24Lee486Yazoo76	Franklin	The second of the second of the		and the second second second
Grenada 106 Sharkey 20 Hancock 108 Simpson 29 Harrison 462 Smith 41 Hinds 893 Stone 35 Holmes 99 Sun ower 100 Humphreys 34 Tallahatchie 36 Issaquena 7 Tate 78 Itawamba 91 Tippah 67 Jackson 394 Tishomingo 52 Jasper 58 Tunica 20 Jefferson 25 Union 90 Jefferson Davis 15 Walthall 23 Jones 190 Warren 357 Kemper 68 Washington 263 Lafayette 65 Wayne 49 Lamar 159 Webster 205 Lauderdale 675 Wilkinson 19 Lawrence 15 Winston 200 Leake 97 Yalobusha 24 Lee 486 Yazoo 76	George		10 million 1 mil	The second second second second
Hancock108Simpson29Harrison462Smith41Hinds893Stone35Holmes99Sun ower100Humphreys34Tallahatchie36Issaquena7Tate78Itawamba91Tippah67Jackson394Tishomingo52Jasper58Tunica20Jefferson25Union90Jefferson Davis15Walthall23Jones190Warren357Kemper68Washington263Lafayette65Wayne49Lamar159Webster205Lauderdale675Wilkinson19Lawrence15Winston200Lee486Yazoo76	Greene			PROPERTY AND AND A DRIVE AND A
Harrison 462 Smith 41 Hinds 893 Stone 35 Holmes 99 Sun ower 100 Humphreys 34 Tallahatchie 36 Issaquena 7 Tate 78 Itawamba 91 Tippah 67 Jackson 394 Tishomingo 52 Jasper 58 Tunica 20 Jefferson 25 Union 90 Jefferson Davis 15 Walthall 23 Jones 190 Warren 357 Kemper 68 Washington 263 Lafayette 65 Wayne 49 Lamar 159 Webster 205 Lauderdale 675 Wilkinson 19 Lawrence 15 Winston 200 Leake 97 Yalobusha 24 Lee 486 Yazoo 76	Grenada	106	Sharkey	
Hinds 893 Stone 35 Holmes 99 Sun ower 100 Humphreys 34 Tallahatchie 36 Issaquena 7 Tate 78 Itawamba 91 Tippah 67 Jackson 394 Tishomingo 52 Jasper 58 Tunica 20 Jefferson 25 Union 90 Jefferson Davis 15 Walthall 23 Jones 190 Warren 357 Kemper 68 Washington 263 Lafayette 65 Wayne 49 Lamar 159 Webster 205 Lauderdale 675 Wilkinson 19 Lawrence 15 Winston 200 Leake 97 Yalobusha 24 Lee 486 Yazoo 76	Hancock	108		29
Holmes99Sun ower100Humphreys34Tallahatchie36Issaquena7Tate78Itawamba91Tippah67Jackson394Tishomingo52Jasper58Tunica20Jefferson25Union90Jefferson Davis15Walthall23Jones190Warren357Kemper68Washington263Lafayette65Wayne49Lamar159Webster205Lauderdale675Wilkinson19Lawrence15Winston200Leake97Yalobusha24Lee486Yazoo76	Harrison	462	Smith	and the second se
Humphreys34Tallahatchie36Issaquena7Tate78Itawamba91Tippah67Jackson394Tishomingo52Jasper58Tunica20Jefferson25Union90Jefferson Davis15Walthall23Jones190Warren357Kemper68Washington263Lafayette65Wayne49Lamar159Webster205Lauderdale675Wilkinson19Lawrence15Winston200Leake97Yalobusha24Lee486Yazoo76	Hinds	893	Stone	35
Issaquena7Tate78Itawamba91Tippah67Jackson394Tishomingo52Jasper58Tunica20Jefferson25Union90Jefferson Davis15Walthall23Jones190Warren357Kemper68Washington263Lafayette65Wayne49Lamar159Webster205Lauderdale675Wilkinson19Lawrence15Winston200Leake97Yalobusha24Lee486Yazoo76	Holmes	99	Sun ower	100
Itawamba91Tippah67Jackson394Tishomingo52Jasper58Tunica20Jefferson25Union90Jefferson Davis15Walthall23Jones190Warren357Kemper68Washington263Lafayette65Wayne49Lamar159Webster205Lauderdale675Wilkinson19Lawrence15Winston200Leake97Yalobusha24Lee486Yazoo76	Humphreys	34	Tallahatchie	
Jackson394Tishomingo52Jasper58Tunica20Jefferson25Union90Jefferson Davis15Walthall23Jones190Warren357Kemper68Washington263Lafayette65Wayne49Lamar159Webster205Lauderdale675Wilkinson19Lawrence15Winston200Leake97Yalobusha24Lee486Yazoo76	Issaquena	7	Tate	78
Jasper58Tunica20Jefferson25Union90Jefferson Davis15Walthall23Jones190Warren357Kemper68Washington263Lafayette65Wayne49Lamar159Webster205Lauderdale675Wilkinson19Lawrence15Winston200Leake97Yalobusha24Lee486Yazoo76	Itawamba	91	Tippah	67
Jefferson25Union90Jefferson Davis15Walthall23Jones190Warren357Kemper68Washington263Lafayette65Wayne49Lamar159Webster205Lauderdale675Wilkinson19Lawrence15Winston200Leake97Yalobusha24Lee486Yazoo76	Jackson	394	Tishomingo	52
Jefferson Davis 15 Walthall 23 Jones 190 Warren 357 Kemper 68 Washington 263 Lafayette 65 Wayne 49 Lamar 159 Webster 205 Lauderdale 675 Wilkinson 19 Lawrence 15 Winston 200 Leake 97 Yalobusha 24 Lee 486 Yazoo 76	Jasper	58	Tunica	20
Jones 190 Warren 357 Kemper 68 Washington 263 Lafayette 65 Wayne 49 Lamar 159 Webster 205 Lauderdale 675 Wilkinson 19 Lawrence 15 Winston 200 Leake 97 Yalobusha 24 Lee 486 Yazoo 76	Jefferson	25	Union	90
Kemper68Washington263Lafayette65Wayne49Lamar159Webster205Lauderdale675Wilkinson19Lawrence15Winston200Leake97Yalobusha24Lee486Yazoo76	Jefferson Davis	Student	Walthall	23
Lafayette65Wayne49Lamar159Webster205Lauderdale675Wilkinson19Lawrence15Winston200Leake97Yalobusha24Lee486Yazoo76	Jones	190	Warren	357
Lamar159Webster205Lauderdale675Wilkinson19Lawrence15Winston200Leake97Yalobusha24Lee486Yazoo76	Kemper	68	Washington	263
Lauderdale675Wilkinson19Lawrence15Winston200Leake97Yalobusha24Lee486Yazoo76	Lafayette	65	Wayne	- 49
Lawrence15Winston200Leake97Yalobusha24Lee486Yazoo76	Lamar	159	Webster	205
Leake97Yalobusha24Lee486Yazoo76	Lauderdale	675	Wilkinson	19
Lee 486 Yazoo 76	Lawrence	15	Winston	200
	Leake	97	Yalobusha	24
Total 13,084	Lee	486	Yazoo	76
			Total	13,084

Student Characteristics 2007

Home State Residence Fall 2007

Alabama	689	Nebraska	10
Alaska	7	Nevada	5
Arizona	6	New Hampshire	8
Arkansas	98	New Jersey	25
California	116	New Mexico	2
Colorado	.23	New York	41
Connecticut 7	tates and 11	New York	58
Delaware"	8	North Dakota	\bigwedge 3
District of Columbia	2	Ohio	65
Florida / "	172	Oklahoma	Lex 11
Georgia '	198	Oregon) */	11
Hawaii 5 / 12	- 8"	Pennsylvania	69
Idaho" 23	14	Puerto Rico	- 9
Illinois	95	Rhode Island	3
Indiana / /	33 1	South Carolina	56
Iowa	14	South Dakota	1
Kansas	21185	Tennessee	594
Kentucky	~51	Texas	185
Louisiana	192	Utah	ີ 12
Maine	93	Vermont	4
Maryland	42	Virginia	101
Massachusetts	15	Washington	12
Michigan	34	West Virginia	11
Minnesota	12	Wisconsin	30
Mississippi 13	,084	Wyoming	3
Missouri	70	U.S. Citizen Residin	g
Montana	3	Outside U.S.	22
		Total	16,378
			- ,

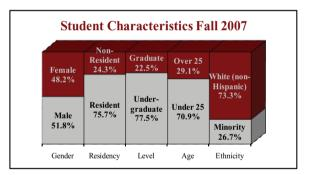


Student Characteristics 2007			
International Stu	idents Fal		
AFRICA	27	OCEANIA	1
Burkina Faso	1	New Zealand	1
Cameroon	3		
Cote d'Ivoire	2	EUROPE	51
Egypt	1	Belarus	2
Ethiopia	1	Belgium	4
Ghana	3	France	12
Kenya	2	Germany	4
Maruitius 25	210	Hungary	3
Namibia /	14 25	Italy 式	1
Nigeria 250	CAA A	Latvia	1
South Africa	G	Netherlands	2
Tanzania 🛓	2	Poland	2
Tunisia	1	Romania 🗛 🔺 🗛	4
Zambia	(1	Russia	6
Zimbabwe		Serbia and Montenegro) 1
$\langle \ \rangle$. <	Slovakia	\$\$\$
ASIA	515	Ukraine	~1°
Bangladesh	3	United Kingdom	4
China	118	,)
Hong Kong	1	NORTH AMERICA	65
India	21168 c	Argentina	01
Indonesia 🗸	4	Bahamas, The	1
Iran	6	Barbados	2
Japan	5	Belize	1
Jordan	4	Brazil	2
Korea, South	54	Canada	21
Kuwait	1	Cayman Islands	2
Malaysia	3	Colombia	7
Mongolia	1	Dominica	1
Nepal	16	Honduras	2
Philippines	6	Jamaica	2
Pakistan	6	Mexico	8
Saudi Arabia	17	Nicaragua	2
Sri Lanka	14	Peru	6
Syria	1	Trinidad and Tobago	1
Taiwan	15	Venezuela	6
Thailand	10		
Turkey	15	SOUTH AMERICA	2
Vietnam	3	Ecuador	1
Uzbekistan	1	Guyana	1
	-		
		Total	661

Total

Student Characteristics 2007

					Total
Fall	Male	Percent	Female	Percent	Enrollment
1996	8,326	56.1%	6,512	43.9%	14,838
1997	8,542	54.6%	7,092	45.4%	15,634
1998	8,596	54.7%	7,115	45.3%	15,711
1999	8,701	54.2%	7,346	45.8%	16,047
2000	8,731	52.8%	7,803	47.2%	16,534
2001	8,821	52.4%	8,020	47.6%	16,841
2002	8,714	52.6%	7,863	47.4%	16,577
2003	8,400	51.9%	7,773	48.1%	16,173
2004	8,272	51.9%	7,662	48.1%	15,934
2005	8,290	51.5%	7,811	48.5%	16,101
2006	8,401	51.8%	7,805	48.2%	16,206
2007	8,834	51.8%	8,205	48.2%	17,039



Enrollment Headcount Fall 2007 (all campuses)

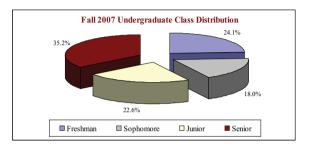
Undergraduate	13,208
Graduate	3,550
Professional	281
Total	17,039
First-Time Freshmen	2,281
Average Age of Students	24.2
Average ACT Score First-Time Freshmen	23.6

Percent from Out-of-State	24%
Percent Living in Campus Housing	82%

Student Characteristics 2007

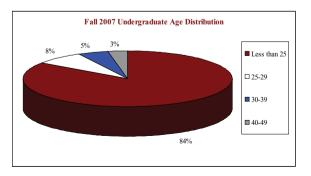
Undergraduate Class Distribution

	Female	Male	Total
Freshman	1,524	1,658	3,182
Sophomore	1,121	1,261	2,382
Junior	1,413	1,577	2,990
Senior	2,196	2,458	4,654
Total	6,254	6,954	13,208



Age Distribution

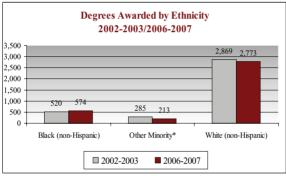
	FR	SO	JR	SR	Total
Less than 25	3,060	2,269	2,582	3,261	11,172
25-29	48	48	194	718	1,008
30-39	35	38	131	420	624
40-49	39	27	83	255	404
Total	3,182	2,382	2,990	4,654	13,208



Degrees Awarded 2006/07

Degrees Awarded by College and Gender

College	Female	Male	Total
Agriculture and Life Sciences	143	174	317
Architecture, Art and Design	61	47	108
Arts and Sciences	568	393	961
Business and Industry	322	456	778
Education	617	215	832
Engineering	82	355	437
Forest Resources	21	43	64
Veterinary Medicine	34	28	62
Meridian	0	1	1
Total	1,848	1,712	3,560



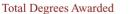
*Includes American Indian, Asian/Paci c Islander, Hispanic, International and Other/Missing

Degrees Awarded Academic Year

	02/03	03/04	04/05	05/06	06/07
Baccalaureate	2,698	2,715	2,636	2,719	2,588
Masters	791	841	843	778	778
Specialist	45	44	51	44	33
EdD	4	1	9	1	0
Doctorate	89	84	102	110	107
Professional	47	51	48	59	54
Total	3,674	3,736	3,689	3,711	3,560

Degrees Awarded	2006/07
-----------------	---------

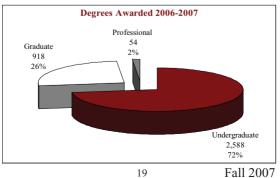
Degrees Awarded -10 Y	Year Trend		
-	1998/99	2002/03	2006/07
Undergraduate			
Bachelor	2,141	2,698	2,588
Female	962	1,295	1,322
Male	1,179	1,403	1,266
Graduate			
Master	651	791	778
Female	351	422	413
Male	300	369	365
Specialist	45	45	33
Female	38	38	30
Male	7	7	3
EdD	10	4	0
Female	6	3	0
Male	4	1	0
PhD/DBA	93	89	107
Female	30	39	53
Male	63	50	54
Professional			
DVM	51	47	54
Female	27	25	30
Male	24	22	24



2,991

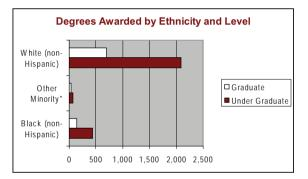
3,560

3,674



Degrees Awarded 2006/07

College	Under- Graduate	Graduate	Total
Agriculture and Life Sciences	249	68	317
U	249	08	517
Architecture, Art and Design	94	14	108
Arts and Sciences	707	254	961
Business and Industry	608	170	778
Education	548	284	832
Engineering	339	98	437
Forest Resources	42	22	64
Veterinary Medicine	0	62	62
Meridian	1	0	1
Total	2,588	972	3,560

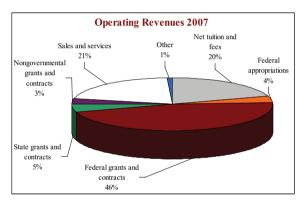


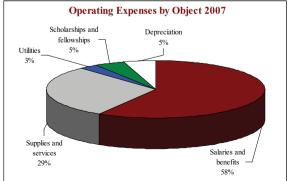
	Under-		
Ethnicity	Graduate	Graduate	Total
Black (non-Hispanic)	433	141	574
American Indian	4	4	8
Asian/Paci c Islander	36	12	48
Hispanic	16	14	30
International	16	111	127
White (non-Hispanic)	2,083	690	2,773
Total	2,588	972	3,560

Resources 2007

Statement of Revenues, Expenses and Changes in Net Assets

Operating revenues	FY2007
Operating expenses	\$353,765,115
Operating loss	<u>526,885,392</u>
Nonoperating revenues and expenses	-173,120,277
Income (loss) before other revenues,	<u>196,208,522</u>
expenses, gains or losses	23,088,245
Other revenues, expenses, gains or losses Increase in net assets Net assets - beginning of year, as originally reported Net assets - end of year	<u>31,384,072</u> 54,472,317 <u>521,697,186</u> \$576,169,503





University Calendar Student Schedule 2007/2008

	Fall 2007	Spring 2008
Final Registration	Aug 16, 17	Jan 7, 8
New Student Orientation	Aug 17	Jan 8
Classes Begin	Aug 20	Jan 9
Classes End	Dec 3	Apr 25
Semester Break	Oct 1, 2	Mar 8 - 16
Final Examinations	Dec 5 - 11	Apr 28 - May 2
Commencement	Dec 14, 15	May 2, 3

Employee Holidays 2007/2008

Independence Day	July 4
Labor Day	September 3
Thanksgiving	November 22, 23
Winter Holiday	December 21 - January 2
Dr. M.L. King, Jr.'s Birthday	January 21
Spring Holiday	March 21
Memorial Day	May 26
Dr. M.L. King, Jr.'s Birthday Spring Holiday	January 21 March 21

2008/2009 Independence Day Labor Day Thanksgiving Winter Holiday Dr. M.L. King, Jr.'s Birthday Spring Holiday Memorial Day

July 4 September 1 November 27, 28 December 23 - January 2 January 19 April 10 May 25



Mississippi State

The Office of Institutional Research 269A Allen Hall P. O. Drawer EY Mississippi State, MS 39762

Phone: 662/325-3920 Fax: 662/325-3514 www.msstate.edu/dept/oir

