Mississippi State University



Office of Institutional Research and Effectiveness Mississippi State University P.O. Drawer EY Mississippi State, MS 39762 (662) 325-3920 www.ir.msstate.edu

Pocket FactBook

Fall 2016



Mississippi State University Pocket FactBook Fall 2016

Office of Institutional Research & Effectiveness

Mississippi State University 269-A Allen Hall P.O. Drawer EY Mississippi State, MS 39762 Phone: (662) 325-3920 Fax: (662) 325-3514 www.ir.msstate.edu

Mississippi State is an AA/EEO university. ©Copyright 2016

MSU Pocket FactBook

Table of Contents

General Information	4-7
Vision and Mission Statement	4
Admission Information	5
Degrees Awarded	5
Cost of Attendance	5
Off-Campus, Degree-Granting Location	5 5 5 5
Libraries	
MSU Extension Service Centers and Institutes	6
Composite ACT Scores	7
First-Time Freshmen ACT Scores	7
Student Enrollment and Instructional Faculty	7
Faculty/Staff Information	8-9
Employees by Ethnicity	8
Faculty EEO-Category	8
Faculty by Gender and Ethnicity	9
Full-Time Equivalent Faculty	9
Instructional Faculty by College	9
Student Enrollment	10-12
Total Full-Time/Part-Time	10
Enrollment by Ethnicity	11
Enrollment by Gender	11
Enrollment by Level	12
Student Characteristics	13-17
Enrollment by County	13
Home State Residence	14
International Students	15
2007-2016 Enrollment	16
Undergraduate Class Distribution	17
Age Distribution by Class	17
Degrees Awarded	18-20
Degrees Awarded by College and Gender	18
Degrees Awarded by Academic Year	18
Degrees Awarded - History	19
Degrees Awarded by Level	20
Resources	21
University Calendar	22
Directory	23



MISSISSIPPI STATE UNIVERSITY

Established in 1878 and located in Starkville, Mississippi State is a Land-Grant institution featuring the state's only Veterinary Medicine School and Architecture program. The university is designated as a Doctoral/Research Extensive institution by the Carnegie Foundation for the Advancement of Teaching. Mississippi State University is accredited by the Southern Association of Colleges and Schools Commission on Colleges to award baccalaureate, masters, specialist, and doctorate degrees. Contact the Commission on Colleges at 1866 Southern Lane, Decatur, Georgia 30033-4097 or call 404-679-4500 for questions about the accreditation of Mississippi State University. For more information, please visit **www.msstate.edu**.

VISION

Mississippi State University will be a leading public research university that is globally aware and involved, accessible and responsive to the many constituencies it serves, and fully integrated with the intellectual, social, and economic development of the state, while delivering excellent programs of teaching, research, and service.

MISSION

Mississippi State University is a public, land-grant university whose mission is to provide access and opportunity to students from all sectors of the state's diverse population, as well as from other states and countries, and to offer excellent programs of teaching, research, and service.

Enhancing its historic strengths in agriculture, natural resources, engineering, mathematics, and natural and physical sciences, Mississippi State offers a comprehensive range of undergraduate and graduate programs; these include architecture, the fine arts, business, education, the humanities, the social and behavioral sciences, and veterinary medicine.

The university embraces its role as a major contributor to the economic development of the state through targeted research and the transfer of ideas and technology to the public, supported by faculty and staff relationships with industry, community organizations, and government entities.

Building on its land-grant tradition, Mississippi State strategically extends its resources and expertise throughout the entire state for the benefit of Mississippi's citizens, offering access for working and place-bound adult learners through its Meridian Campus, Extension, and distance learning programs.

Mississippi State is committed to its tradition of instilling among its students and alumni ideals of diversity, citizenship, leadership, and service.

Page 4

MSU Pocket FactBook

Admission Information

Office of Admissions and Scholarships Mississippi State University P.O. Box 6334 25 Old Main, 101 Montgomery Hall Mississippi State, MS 39762 Phone: 662-325-2224 Fax: 662-325-1MSU E-mail: admit@msstate.edu Website: www.admissions.msstate.edu

Degrees Awarded Academic Year 2015 - 2016

Baccalaureate	3,302
Masters	716
Ed Specialist	17
Doctorate	153
Professional	83
Total	4,271

Estimated Undergraduate Cost of Attendance Per Year for Main Campus Full-Time Students 2015 - 2016

for main Campus Fun-Time Students	2013 - 2010
Tuition and Fees	\$7,502
Books	1,200
Room and Board	9,068
Personal	2,972
Transportation	2,182
Total (MS Resident)	\$22,924
Out-of-State Fees (Add)	12,640
Total (Non-Resident)	\$35,564
~	

Comprised of eight colleges, Mississippi State University offers approximately 180 degrees which includes 15 master's degrees in 58 programs, an educational specialist degree, doctoral degrees in 35 programs, and 6 certificates.

Page 5

Off-Campus, Degree-Granting Location Meridian

Libraries

2,354,434 Volumes Held 1,568,420 Journal/Serial Titles (including Print Titles, Gifts & E-Journals) Five Branch Locations

MSU Extension Service Centers and Institutes

- Advanced Spatial Technologies in Agriculture
- Center for Continuing Education
- Center for Government and Community Development
- The Crosby Arboretum
- Extension Center for Technology Outreach
- Franklin Furniture Institute
- GeoResources Institute
- Mississippi Horse Park, Agricenter & Fairgrounds
- Mississippi Water Resources Research Institute
- Southern Rural Development Center
- Social Science Research Center
- Thad Cochran Warmwater Aquaculture Center

Research and Extension Centers

Central Mississippi Research & Extension Center

- Brown Loam Branch Experiment Station
- Coastal Plain Branch Experiment Station
- Truck Crops Branch Experiment Station

Coastal Mississippi Research & Extension Center

- Beaumont Horticulture Unit
- Center for Urban Rural Interface Studies
- Crosby Arboretum
- Experimental Seafood Processing Lab
- Grand Bay National Estuarine Research Reserve
- McNeil Research Unit
- South Mississippi Branch Experiment Station
- White Sands Research Unit

Delta Mississippi Research & Extension Center

- Delta Branch Experiment Station
- Thad Cochran National Warmwater Aquaculture Center

North Mississippi Research & Extension Center

- North Mississippi Branch Experiment Station
- Northeast Mississippi Branch Experiment Station
 - Agronomy Unit
 - Horticulture Research & Education Unit
- Pontotoc Ridge Flatwoods Branch Station
- Prairie Research Unit



MSU Pocket FactBook

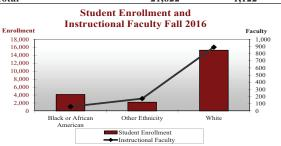
Composite ACT Score for First-Time Freshmen

White	25.7
Black/African American	20.7
Other Ethnicity	24.2
Male	24.8
Female	24.1
In-State	23.9
Out-of-State	25.3
International	23.5

First-Time Freshmen ACT Score by College

Agriculture & Life Sciences		24.6
Architecture, Art & Design		23.7
Arts & Sciences		23.7
Business		24.0
Education		22.7
Engineering		27.5
Forest Resources		23.9
Veterinary Medicine		22.1
Academic Affairs		21.8

Ethnicity	Student Enrollment	Instructional Faculty
American Indian/Alaskan Nativ	re 87	2
Asian	286	84
Black/African American	4,148	59
Hispanic	597	26
International	778	48
Multiracial	336	11
Native Hawaiian/		
Other Pacific Islander	18	1
Unknown/Missing	96	0
White	15,276	891
Total	21.622	1.122



Page 7

	Black/			
Employees	African		Other	
FT/PT	American	White	Ethnicity	Total
Administrative	6	130	3	139
Faculty	66	1,107	213	1,386
Professional	253	1,508	149	1,910
Technical	19	129	4	152
Clerical	150	501	18	669
Skilled Crafts	14	97	1	112
Maintenance	297	137	8	442
Total	805	3,609	396	4,810



Faculty EEO-Category	2014	2015	2016
Tenured Instructional Faculty	457	471	463
Full-Time	456	470	462
Part-Time	1	1	1
Tenure-Track Instructional Faculty	273	278	290
Full-Time	273	278	290
Part-Time	0	0	0
Non-Tenured Instructional Faculty	359	361	369
Full-Time	213	208	219
Part-Time	146	153	150
Research Faculty	104	97	91
Full-Time	84	80	78
Part-Time	20	17	13
Extension Faculty	101	101	108
Full-Time	99	98	105
Part-Time	2	3	3
Clinical Faculty	42	55	63
Full-Time	34	47	56
Part-Time	8	8	7
Total Full-Time	1,159	1,181	1,210
Total Part-Time	177	182	174
Total Faculty	1,336	1,363	1,384
			6

MSU Pocket FactBook

	Female		Male			
Faculty	FT	РТ	FT	РТ	Total	
Professor*	63	0	231	11	305	
Associate Professor*	90	1	210	5	306	
Assistant Professor*	169	5	220	1	395	
Instructor	115	5	58	4	182	
Lecturer	34	84	20	58	196	
Total	471	95	739	79	1,384	

*Includes Research, Extension and Clinical Faculty

Faculty	Black/ African American	White	Other	Total
Professor*	8	260	37	305
Associate Professor*	11	248	47	305
Assistant Professor*	30	262	103	395
Instructor	11	160	11	182
Lecturer	6	175	15	196
Total	66	1,105	213	1,384
** 1 1 5 1 5 .	1.011 1.112 1.			

*Includes Research, Extension and Clinical Faculty

Faculty Full-Time Equivalent (FTE)

Tenured	462.9
Tenure Track	290.0
Non-Tenure Track	278.4
Research Faculty	83.8
Extension Faculty	106.5
Clinical Faculty	59.8
Total FTE	1,281.3
Instructional Faculty by College	
Agriculture & Life Sciences	129
Architecture, Art & Design	60
Arts & Sciences*	433
Business (Includes Accounting)*	83
Education*	168
Engineering	126
Forest Resources	42
Veterinary Medicine	55
Library Faculty	26
Total	1,122
*Colleges include Meridian Campus Faculty	
O TIM	

Page 9



Student Enrollment

	Male	Female	Total
TOTAL ENROLLMENT	10,917	10,705	21,622
Full-Time	9,296	9,319	18,615
Part-Time	1,621	1,386	3,007
TOTAL UNDERGRADUATE	9,127	8,963	18,090
Full-Time	8,344	8,351	16,695
Part-Time	783	612	1,395
First-Time Freshmen	1,693	1,931	3,624
Full-Time	1,691	1,928	3,619
Part-Time	2	3	5
New Transfers	952	880	1,832
Full-Time	895	808	1,703
Part-Time	57	72	129
First-Time Graduates	359	305	664
Full-Time	226	194	420
Part-Time	133	111	244
Freshmen	2,276	2,389	4,665
Full-Time	2,188	2,331	4,519
Part-Time	88	58	146
Sophomore	1,633	1,708	3,341
Full-Time	1,579	1,673	3,252
Part-Time	54	35	89
Junior	2,177	2,036	4,213
Full-Time	2,016	1,945	3,961
Part-Time	161	91	252
Senior	3,041	2,830	5,871
Full-Time	2,561	2,402	4,963
Part-Time	480	428	908
TOTAL GRADUATE/			
PROFESSIONAL	1,790	1,742	3,532
Full-Time	952	968	1,920
Part-Time	838	774	1,612

MSU Pocket FactBook

Enrollment by Ethnicity	Black/ African		Other
College	American	White	Ethnicity
Agriculture & Life Sciences	379	1,861	200
Architecture, Art & Design	143	523	51
Arts & Sciences	1,250	3,375	551
Business	442	2,115	237
Education	935	2,385	182
Engineering	493	3,268	696
Forest Resources	33	469	74
Veterinary Medicine	38	452	52
Other*	435	828	155
Total	4,148	15,276	2,198

*Includes Academic Outreach/Continuing Education, Academic Affairs and Undeclared

Enrollment by Gender and Level

	Total	Percent*
Undergraduate	18,090	83.7
Female	8,963	49.5
Male	9,127	50.5
Graduate	3,186	14.7
Female	1,472	46.2
Male	1,714	53.8
Professional	346	1.6
Female	270	78.0
Male	76	22.0

*Gender percent per Level, Level percent per Total Enrollment-21,622

College	Female	Male	Total
Agriculture & Life Sciences	1,457	983	2,440
Architecture, Art & Design	394	323	717
Arts & Sciences	3,307	1,869	5,176
Business	1,134	1,660	2,794
Education	2,248	1,254	3,502
Engineering	961	3,496	4,457
Forest Resources	190	386	576
Veterinary Medicine	424	118	542
Other*	590	828	1,418
Total	10,705	10,917	21,622

*Includes Academic Outreach/Continuing Education, Academic Affairs and Undeclared

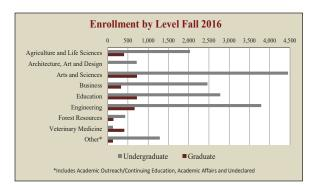




Enrollment by Level

Enrollment by Level	Under-		
College	graduate	Graduate	Total
Agriculture & Life Sciences	2,034	406	2,440
Architecture, Art & Design	717	0	717
Arts & Sciences	4,452	724	5,176
Business	2,463	331	2,794
Education	2,780	722	3,502
Engineering	3,792	665	4,457
Forest Resources	434	142	576
Veterinary Medicine	131	411	542
Other*	1,287	131	1,418
Total	18,090	3,532	21,622

*Includes Academic Outreach/Continuing Education, Academic Affairs and Undeclared



Under-					
	gradı	ıate	Gradu	uate	
Ethnicity	Female	Male	Female	Male	Total
American Indian/Alaskan Nati	ve 45	33	7	2	87
Asian	96	140	24	26	286
Black/African American	2,137	1,620	255	136	4,148
Hispanic	245	243	46	63	597
International	92	139	213	334	778
Multiracial	159	133	19	25	336
Native Hawaiian/					
Other Pacific Islander	6	8	2	2	18
Unknown/Missing	20	53	11	12	96
White	6,163	6,758	1,165	1,190	15,276
Total	8,963	9,127	1,742	1,790	21,622

MSU Pocket FactBook

Enrollment by Mississippi County

-		-	
Adams	66	Leflore	130
Alcorn	154	Lincoln	151
Amite	23	Lowndes	502
Attala	120	Madison	1,040
Benton	35	Marion	52
Bolivar	145	Marshall	116
Calhoun	50	Monroe	189
Carroll	55	Montgomery	76
Chickasaw	110	Neshoba	211
Choctaw	94	Newton	148
Claiborne	18	Noxubee	87
Clarke	77	Oktibbeha	1,069
Clay	228	Panola	109
Coahoma	89	Pearl River	145
Copiah	89	Perry	17
Covington	62	Pike	91
DeSoto	864	Pontotoc	147
Forrest	237	Prentiss	78
Franklin	18	Quitman	18
George	37	Rankin	940
Greene	19	Scott	120
Grenada	130	Sharkey	15
Hancock	173	Simpson	71
Harrison	705	Smith	54
Hinds	882	Stone	36
Holmes	57	Sunflower	74
Humphreys	23	Tallahatchie	30
Issaquena	5	Tate	85
Itawamba	120	Tippah	51
Jackson	586	Tishomingo	72
Jasper	62	Tunica	31
Jefferson	15	Union	101
Jefferson Davis	15	Walthall	29
Jones	209	Warren	290
Kemper $= 1$ S	tud 47t	Washington	217
Lafayette	96	Wayne	49
Lamar	234	Webster	128
Lauderdale	595	Wilkinson	
Lawrence	42	Winston	150
Leake	102	Yalobusha	24
Lee	598	Yazoo	108
		Total	14,349
			,

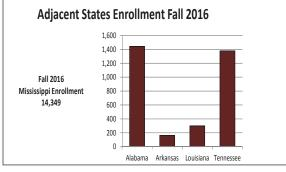






Home State Residence

Alabama	1,442	New Hampshire	12
Alaska	5	New Jersey	46
Arizona	26	New Mexico	9
Arkansas	163	New York	66
California	130	North Carolina	104
Colorado	41	North Dakota	3
Connecticut	18	Ohio	
Delaware	12	Oklahoma	27
District of Columbia	_ 1	Oregon	14
Florida	375	Pennsylvania	65
Georgia	-634	Puerto Rico	18
Hawaii	6	Rhode Island	2
Idaho	8	South Carolina	119
Illinois \	182	South Dakota	8
Indiāna	41	Tennessee	1,379
Iowa' 🔍 🛛	1 10-	Texas	524
Kansas	22	Utah	10
Kentucky	~ 43	Vermont	5
Louisiana	300,	Virgin Islands of the	0
Maine	4	Ū.S. 🍾	1
Maryland	65	Virginia	132
Massachusetts	22	Washington	28
Michigan	40	West Virginia	37
Minnesota	14	Wisconsin	41
Mississippi	14,349	Wyoming	2
Missouri	128	Guam	2
Montana	6	U.S. Citizen Residing	3
Nebraska	13	Outside U.S.	11
Nevada	8	Total	20,844



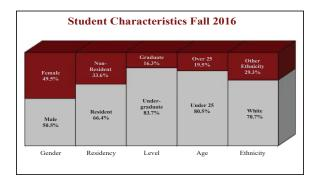
MSU Pocket FactBook

International Students

AFRICA Cameroon Egypt	82 2 1	OCEANIA Australia New Zealand	2 1
Ghana	10		1
Kenya	Ĩ	EUROPE	59
Liberia	Ĩ	Albania	3
Libya	1	Belgium	59 321 5821 12923 1324
Mauritius	1	Croatia	1
Morocco	40	France	5
Namibia	1	Germany	8
Niger	1	Greece	2
Nigeria	18	Hungary	1
South Africa	32	Iceland	1
Zimbabwe	2	Ireland	2
		Italy	9
ASIA	553	Norway	2
Bangladesh	27	Portugal	3
Cambodia	1	Romania	1
China	118	Russia	3
Hong Kong	1	Serbia	2
India	115	Spain	4
Indonesia	2	Sweden	1
Iran	45	Ukraine	1 2 7
Iraq	13	United Kingdom	/
Japan	4	NODTHAMEDICA	40
Jordan	3	NORTH AMERICA	49
Kazakhstan	1	Bahamas, The	22
Korea, South	37	Canada	23
Kuwait	32	Guatemala	20
Lebanon	1	Honduras	9
Malaysia	50	Jamaica Mexico	49 3 23 2 9 2 10
Nepal	8	Mexico	10
Pakistan Palestine	0	CARIBBEAN	2
Philippines	1	Cayman Islands	3
Philippines Saudi Arabia	27	Haiti	3 2 1
Sri Lanka	35	Halti	1
Syria	1	SOUTH AMERICA	30
Taiwan	13	Argentina	1
Thailand	5	Bolivia	1
Turkey	16	Brazil	10
United Arab Emirates	1	Chile	
Uzbekistan	1	Colombia	8
Vietnam	12	Guyana	2
Yemen	12	Peru	$ \begin{array}{c} 1 \\ 8 \\ 2 \\ 2 \\ 1 \end{array} $
	-	Uruguay	ĩ
		Venezuela	4
		Total	778



Fall Male	Percent	Female	Percent	Total Enrollment
2007 8,834	51.8%	8,205	48.2%	17,039
2008 9,126	51.2%	8,698	48.8%	17,824
2009 9,544	51.3%	9,057	48.7%	18,601
2010 10,157	51.7%	9,487	48.3%	19,644
2011 10,504	51.4%	9,920	48.6%	20,424
2012 10,492	51.5%	9,873	48.5%	20,365
2013 10,406	51.6%	9,755	48.4%	20,161
2014 10,352	51.4%	9,786	48.6%	20,138
2015 10,633	50.9%	10,240	49.1%	20,873
2016 10,917	50.5%	10,705	49.5%	21,622



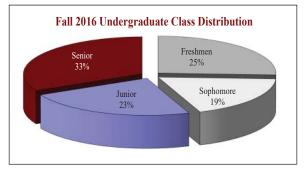
Enrollment Headcount (All Campuses)

Undergraduate	18,090
Graduate	3,186
Professional	346
Total	21,622
Average Age of Students	23.0
First-Time Freshmen	3,624
Average ACT Score First-Time Freshmen	24.4
New Transfer Students	1,832
National Merit Scholars	39

MSU Pocket FactBook

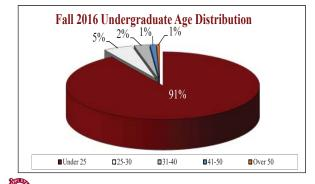
Undergraduate Class Distribution

	Female	Male	Total
Freshmen	2,389	2,276	4,665
Sophomore	1,708	1,633	3,341
Junior	2,036	2,177	4,213
Senior	2,830	3,041	5,871
Total	8,963	9,127	18,090



Age Distribution by Class

0	•				
	FR	SO	JR	SR	Total
Under 25	4,584	3,248	3,918	4,731	16,481
25-30	34	41	155	654	884
31-40	23	32	97	294	446
41-50	10	11	31	128	180
Over 50	14	9	12	64	99
Total	4,665	3,341	4,213	5,871	18,090

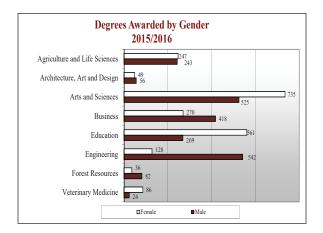




Fall 2016

Degrees Awarded by College and Gender

Total
490
105
1,260
688
830
670
118
110
4,271



Degrees Awarded by Academic Year

	2011/	2012/	2013/	2014/	2015/
Degree	2012	2013	2014	2015	2016
Baccalaureate	2,922	3,215	3,255	3,211	3,302
Masters	852	811	815	760	716
Ed Specialist	24	24	27	25	17
Doctorate	135	131	138	146	153
Professional	77	77	80	80	83
Total	4,010	4,258	4,315	4,222	4,271

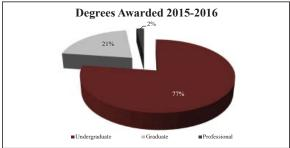
MSU Pocket FactBook

Degrees Awarded - History

	2007/2008	2011/2012	2015/2016	
Undergraduate	2,554	2,922	3,302	
Bachelor	2,554	2,922	3,302	
Female	1,258	1,446	1,609	
Male	1,296	1,476	1,693	
Graduate	940	1,011	886	
Master	789	852	716	
Female	375	408	359	
Male	414	444	357	
Specialist	34	24	17	
Female	29	22	11	
Male	5	2	6	
EdD	3	1	0	
Female	2	1	0	
Male	1	0	0	
PhD/DBA	114	134	153	
Female	50	51	67	
Male	64	83	86	
Professional	65	77	83	
DVM	65	77	83	
Female	42	53	66	
Male	23	24	17	
Female Male Professional DVM Female	50 64 65 65 42	51 83 77 77 53	67 86 83 83 66	

Total Awarded 3,559

4,010 4,271



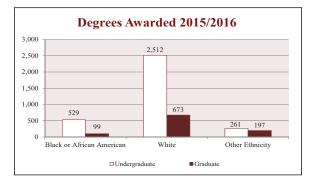
Fall 2016





Degrees Awarded 2015/2016

	Under-		
College	graduate	Graduate	Total
Agriculture & Life Sciences	365	125	490
Architecture, Art & Design	105	0	105
Arts & Sciences	1,068	192	1,260
Business	542	146	688
Education	588	242	830
Engineering	549	121	670
Forest Resources	69	49	118
Veterinary Medicine	16	94	110
Total	3,302	969	4,271



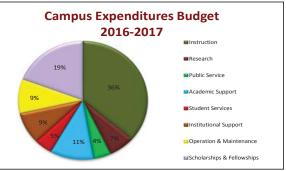
	Under-		
Ethnicity	graduate	Graduate	Total
American Indian/			
Alaskan Native	24	2	26
Asian	46	21	67
Black/African American	529	99	628
Hispanic	66	15	81
International	56	130	186
Multiracial	39	18	57
Native Hawaiian/			
Other Pacific Islander	3	1	4
Unknown/Missing	27	10	37
White	2,512	673	3,185
Total	3,302	969	4,271

MSU Pocket FactBook

Summary of Revenues and Expenditures Campus Expenditures Budget 2016-2017

Instruction	\$137,882,867
Research	\$25,214,195
Public Service	\$16,629,636
Academic Support	\$41,766,148
Student Services	\$16,935,401
Institutional Support	\$32,878,178
Operation & Maintenance	\$35,673,610
Scholarships & Fellowships	\$72,987,884
Transfers	\$0
Total Campus Expenditures	\$379,967,919
Samaan MCU Office of Controllon and Traceman (www.co	

Source: MSU Office of Controller and Treasurer (www.controller.msstate.edu) Data Source: Summary of Revenues & Expenditures Exhibit A MSU Operating Budget



Revenues and Expenditures Budget 2016-2017

1	0		
On-Campus	\$331,661,777		
Degree-Granting Off-Campus Centers	\$7,629,973		
College of Veterinary Medicine	\$40,676,169		
Stennis Institute of Govt. & Community	Dev. \$834,586		
MS Alcohol Safety Education Program	\$1,782,594		
Water Resources Institute	\$382,118		
MS Agricultural and Forestry Experiment	t Station \$33,372,633		
Forest and Wildlife Research Center	\$7,397,492		
MSU Extension Service	\$45,195,567		
Center for Advanced Vehicular Systems	\$4,764,455		
Auxiliary Enterprises	\$109,698,027		
MS State Chemical Laboratory	\$2,694,807		
Total Revenues & Expenditures	\$586,090,198		
Source: MSU Office of Controller and Treasurer (www.controller.msstate.edu)			
	-1114 A MOULO		

Data Source: Summary of Revenues & Expenditures Exhibit A MSU Operating Budget





Student Schedule

Fall 2016/Spring 2017

1 an 2010/5pring 2017	Fall 2016	Spring 2017
New Student Orientation	Aug 12	Jan 6
Classes Begin	Aug 16	Jan 9
Semester Break	Oct 13-14	Mar 13-17
Faculty Advising	Oct 17-28	Mar 20-31
Classes End	Nov 30	Apr 26
Final Examinations	Dec 5-9	Apr 28-May 4
Commencement	Dec 9	May 5, 6

Employee Holidays 2016 - 2017

Independence DayJuly 4Meridian CampusLabor DaySeptember 5DepartmentsThanksgivingNovember 24 - 25Admissions & ScholarshipsWinter HolidayDecember 21 - 30Controller & TreasurerDr. M.L. King, Jr. DayJanuary 16Dean of StudentsSpring HolidayApril 14Graduate SchoolMemorial DayMay 29Human Resources Managem

2017 - 2018

- Independence Day Labor Day Thanksgiving Winter Holiday Dr. M.L. King, Jr. Day Spring Holiday Memorial Day
- July 4 September 4 November 23 - 24 December 21 - January 1 January 15 March 30 May 28

MSU Pocket FactBook

Directory

Officers of the University Ph	one (662)
President's Office	325-3221
Provost and Executive Vice President	325-3742
VP for Agriculture, Forestry & Veterinary Med.	325-3006
VP for Budget & Planning	325-2231
VP for Development & Alumni	325-9306
VP for Research & Economic Development	325-3570
VP for Student Affairs	325-3045
Colleges/Schools Ph	one (662)
Agriculture & Life Sciences	325-2110
Architecture, Art & Design	325-2202
Arts & Sciences	325-8071
Business	325-2580
Education	325-3717
Engineering	325-2270
Forest Resources	325-2952
Veterinary Medicine	325-3432
Academic Outreach/Continuing Education	325-3473
Academic Affairs	325-3742
Meridian Campus (601) 484-0101
Departments Ph	one (662)
Admissions & Scholarships	325-2224
Controller & Treasurer	325-2302
Dean of Students	325-3611
Graduate School	325-7400
Human Resources Management	325-3713
	325-3920
Institutional Research	525 5720
Institutional Research Institutional Effectiveness	325-3738





Fall 2016

Page 22